Appearance


/ The worldwide popular, great-circle, streamlined surface modeling is applied, with smooth, beautiful, and elegant appearance.

Stability

/ The broad and solid chassis and steady reach mechanism, as well as the drive unit that is fixed at center, realize low gravity center, and guarantee sufficient stability of the truck.



ider view OHG



High-performance motor



Comfortable and convenient seat



Instrument can display the steering angle and direction Synchronously



The steering wheel is extensible, so the operator can choose the best driving positior



ZHEJIANG HANGCHA IMP. & EXP. CO., LTD.

Factory site: 666 Xiangfu Road, Hangzhou, Zhejiang, China (311305)

Tel: +86-571-88926735 88926755 Fax: +86-571-88926789 88132890

sales@hcforklift.com www.hcforklift.com

Flexibility

/ The driving system that is located at rear part of chassis uses EPS (Electric Power Steering) technology, features low-speed and large torque. The 180-degree steering mode of standard configuration, make the truck flexible and convenient, and allow it turn easily even in confined space.

Comfort

- Operating levers of ergonomic design, integrated console, all important operating parts are within the reach of your hands.
- / The mast of optimized design with wide view avoids blocking the sight of the operator, and large size of the fork shelf offers wider view.
- / The seat can be adjusted forward and backward, also with the function of vibration reduction.
- / The truck body with increased width and height offers larger operating space for hands and legs of the operator.
- / The new designed overhead guard structure allows the operator to observe the movement of load more clearly.

Maintenance

- / The fully-opened cover provides easy maintenance for motor, controller and transmission, braking, and hydraulic systems.
- / The battery compartment can be removed forward, so replacement or maintenance is very easy.



A Series Reach Truck

with capacities of 1,200 to 2,000kg



HANGCHA GROUP CO., LTD. reserves the right to make any changes without notice concerning colors, equipment, or specifications detailed in this brochure, or to discontinue individual models. The colors of trucks, delivered may differ slightly from those in brochures.

The World of Hangcha







HANGCHA provides Li-lon battery (LiFePO4) with 5 years or 10000 hours warranty.





INNOVATIVE SOLUTIONS NEW POWER NOW

Innovative, reliable lithium-ion technology (Lithium Iron-Phosphate), which are developed jointly by HANGCHA and CATL. Battery cells and modules are from CATL, with reliable quality, exclusively for HANGCHA.

- / We use square lithium iron phosphate batteries and modules used in large quantities by commercial vehicles in mature economies.
- / The module uses an aluminum alloy frame which is sturdy, lightweight and with excellent heat dissipation.
- / Safe and effective: Charging efficiency as high as 98%, thermal runaway temperature 600 °C or above.
- / Adapted to low temperatures: Comes standard with an electrical heating feature , ensuring normal operation in low temperatures.
- / Quick charging: Can charge and operate at the same time, fully charged in 2hours.
- / Long-working: 4000 charging cycles, capacity retention greater than 80%.
- Maintenance-free: Battery does not require manual maintenance.
- / Green and clean: Pollution-free, zero emissions.



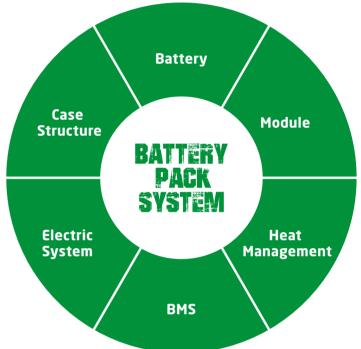
Lead-acid batteries
8-10 hours 100%

Rapid charging and opportunity charging ensure continuous availability of vehicles.

Li-lon powered forklifts are always available. They allow for fast full charging or boost charging (100 % charge in 2 hours). They are maintenance free and do not require a battery change when used for multi-shift operations.

Li-Ion Battery Pack specification

Туре		CQD16-AC4-I	CQD18-AC4-I	CQD20-AC4-I		
Li-lon battery	V/Ah 80/271		80/271	80/271		
Titans charger		SLC-80100	SLC-80100	SLC-80100		



A Series Reach Truck

The reach truck is suitable for working in narrow passageway and confined space, with high lifting and load capacity, and is the ideal tool for loading, unloading, handling, and stacking in warehouse, supermarket, and workshop.



Reliability & Safety

- Major electrical components such as controller, contactor, and power plug are all of foreign famous brands.
- / As a standard configuration, the emergency power off switch complies with European safety standards.
- / Electronic and hydraulic overload protection, power-failure lock up of fork(optional), and safe pedal.

Benefits of the AC Power System

- / The AC power system has high efficiency, full protection functions, powerful acceleration performance, sensitive and fast steering.
- / The brushless, maintenance-free AC motor has longer service life, and lower maintenance cost.

Advance

- / Three-phase AC technology is applied for driving and steering, AC technologies are available for lifting.
 Full AC power system has higher efficiency, and is free maintenance.
- / The MOSFET integrated controller guarantees smooth and accurate control on driving, steering and lifting, as well as superior speed regulation performance, with regenerative braking, reverse braking, anti-slipping on slope and other functions, resulting in more efficient, safer operations.
- / The LCD battery condition meter, timer, fault self-diagnosis meter, and display can not only display most important operating data, driving direction and location of driving wheels that are interactive with steering, but also realize accurate display in harsh environment.
- / The full AC truck is equipped with non-backlash, high pressure resistant, silent gear pump.
- / The full AC truck is equipped with stepless speed regulation for lifting operation, the mast lift top buffering, mast move forward/backward buffering, travelling speed and speed of mast move forward/backward will slow down automatically when the mast lifting high position, all of this can greatly improve the stability of the truck.
- / The CANBUS communication technology is applied to monitor motor speed, temperature, and other information in real time, realizing closed-loop control.
- / The truck has a triple braking mechanism, i.e. electronic braking (reverse regenerative braking), front wheel hydraulic braking, and electromagnetic parking braking.



High-performance Mast

- / The operator has wider view in the load direction.
- / Built-in sideshifter and fork tilting are standard configuration.
- / The mast made with imported steel channels and compact structural design has a maximum lifting height: 12500mm.
- / Height monitoring and lifting height limitation system are optional.





Standard Specification

- / PU (polyurethane) driving wheel and load wheels
- / High-capacity battery
- / 4 spools control valves
- / Stepless speed regulation for lifting operation
- / Arm cushion, and impact-proof head cushion
- / 3m duplex mast
- / Adjustable steering wheel
- / Front wheel protection hood
- / Safety pedal
- / 180-degree steering mode
- / Sideshifter
- / Fork tilting (2°/4°)
- / Lift top buffering (Triplex mast)
- / Mast move forward/backward buffering
- / Full AC control
- Automatic speed reduction when the mast lifting high position (Triplex mast)
- / EPS (Electric Power Steering)
- / Automatic speed reduction at the corner

Options

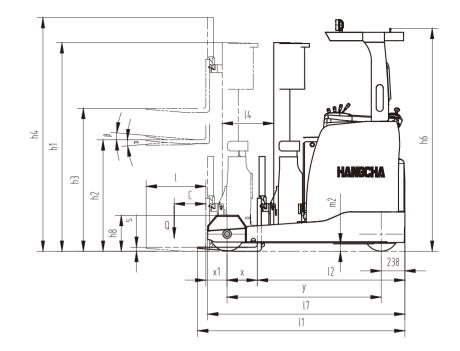
- / 2.7-5.0m duplex mast
- / 4.3-12.5m full-free triplex mast
- / Various fork lengths
- / Imported high-performance battery
- / Optional large capacity battery 420Ah, 560Ah
- / Full automatic high-frequency charger
- / Other attachments
- / Height monitoring system
- / Alarm lamp, rear headlamp or other lamps

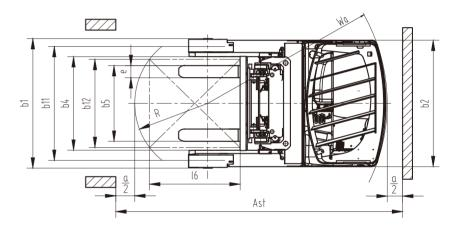
A Series Reach Truck

	11	Manufacturer									
	1.1	Tanatactarci									
Distinguishing mark	1.2	Manufacturer's type designation		CQD12-AC4 CQD12-AD2	CQD14-AC4 CQD14-AD2	CQD16-AC4	CQD18-AC4 CQD18-AD2	CQD20-AC4 CQD20-AD2			
	1.3	Drive: electric (battery or mains), diesel, petrol, fuel gas		electric	electric	CQD16-AD2 electric	electric	electric			
	-		Q (kg)								
	1.5	Rated capacity/rated load		1200	1400	1600	1800	2000			
	1.6	Load centre distance	c (mm)	600	600	600	600	600			
	1.8	Load distance, centre of drive axle to fork	x (mm)	325	325	235	235	305			
	1.8.1	Load distance, centre of drive axle to fork,mast reached forward	X1 (mm)	183	183	183	213	213			
	1.9	Wheelbase	y (mm)	1480	1480	1480	1480	1550			
Weight	2.1	Service weight (including battery)	Kg	3130	3130	3320	3330	3340			
	3.1	Tyres: solid rubber, superelastic, pneumatic, polyurethane		polyurethane	polyurethane	polyurethane	polyurethane	polyurethane			
s, si	3.2	Tyre size, front	mm	Ø343×114	Ø343×114	Ø343×114	Ø343×135	Ø343×135			
Tyres, chassis	3.3	Tyre size, rear ×2	mm	Ø285×100	Ø285×100	Ø285×100	Ø343×108	Ø343×108			
£€	3.5	Wheels,number front/rear(×=driven wheels)		1x/2	1x/2	1x/2	1x/2	1x/2			
	3.7	Tread width,rear	b11(mm)	1136	1136	1136	1144	1144			
	4.1	Tilt of mast/fork carriage forward/backward	α/β(°)	2/4	2/4	2/4	2/4	2/4			
	4.2	Height, mast lowered	h1 (mm)	2100	2100	2100	2100	2100			
	4.4	Lift	h₃ (mm)	3000	3000	3000	3000	3000			
	4.7	Height of overhead guard	hs (mm)	2240	2240	2240	2240	2240			
	4.10	Height of support arms	hs(mm)	305	305	305	361	361			
s	4.19	Overall length	lı(mm)	2463	2463	2553	2553	2553			
Dimensions	4.20	Length to face of forks	lz (mm)	1393	1393	1483	1483	1483			
	4.21	Overall width	b1/b2(mm)	1270/1270	1270/1270	1270/1270	1286/1270	1286/1270			
ij	4.22	Fork dimensions ISO	s/e/l (mm)	40×122×1070	40×122×1070	40×122×1070	40×122×1070	40×122×1070			
-	4.25	Distance between fork-arms	bs (mm)	244-882	244-882	244-882	244-882	244-882			
	4.28	Reach distance	l4 (mm)	508	508	418	448	518			
	4.34.1	Aisle width for pallets 1000 x 1200 crossways	Ast (mm)	2838	2838	2907	2907	2922			
	4.34.2	Aisle width for pallets 800 x 1200 lengthways	Ast (mm)	2897	2897	2980	2980	2984			
	4.35	Turning radius	Wa (mm)	1735	1735	1735	1735	1804			
e	5.1	Travel speed,laden/unladen	Km/h	10.2/10.2	10.2/10.2	10.2/10.2	10.2/10.2	10.2/10.2			
ta nar	5.2	Lift speed,laden/unladen	m/s	0.400/0.530	0.390/0.530	0.370/0.530	0.340/0.530	0.310/0.530			
forma data	5.3	Lowering speed,laden/unladen	m/s	0.420/0.480	0.420/0.480	0.420/0.480	0.420/0.480	0.420/0.480			
Performance data	5.8	Max. gradeability,laden/unladen	%	12/15	12/15	11/15	10/15	10/15			
	6.1	Drive motor rating S2 60 min	kW	AC 6.5	AC 6.5	AC 6.5	AC 6.5	AC 6.5			
Electric- engine	6.2	Lift motor rating at \$3 15%	kW	AC 12.8	AC 12.8	AC 12.8	AC 12.8	AC 12.8			
		Steering motor	kW	AC 0.67	AC 0.67	AC 0.67	AC 0.67	AC 0.67			
	6.4	Battery voltage, nominal capacity K5	V/Ah	48/400	48/400	48/500	48/500	48/500			
	6.5	Battery weight	kg	666	666	855	855	855			
c	8.1	Type of drive control	~~ō	CURTIS Full AC / INMOTION Full AC							
Jditio data	10.1	Operating pressure for attachments	bar	140	140	165	185	210			
Addition data	10.1	Sound level at the driver's ear according to EN / DIN 12 053	dB (A)	<75	<75	<75	<75	<70			

1.2t-2.0t Mast specification

Туре	Model	Lifting height h₃	Mast lowered h1	Mast extended h4		Free lifting height h2		Tilting range		Load center@600mm				
				Without backrest	With backrest	Without backrest	With backrest	Forward	Backward	1.2t	1.4t	1.6t	1.8t	2.0t
		mm	mm	mm	mm	mm	mm	(°)	(°)	kg	kg	kg	kg	kg
(mast		2700	1950	3355	3665	340	340	2	4	1200	1400	1600	1800	2000
		3000	2100	3655	3965	340	340	2	4	1200	1400	1600	1800	2000
		3300	2250	3955	4265	340	340	2	4	1200	1400	1600	1800	2000
<u>e</u>		3500	2350	4155	4465	340	340	2	4	1200	1400	1600	1800	2000
3	QAZOB	3600	2400	4255	4565	340	340	2	4	1200	1400	1600	1800	2000
Wide view duplex mast		4000	2650	4655	4965	340	340	2	4	1200	1400	1600	1800	2000
		4300	2790	4955	5265	340	340	2	4	1200	1400	1600	1800	2000
		4500	2900	5155	5465	340	340	2	4	1200	1400	1600	1800	2000
		4800	3095	5495	5765	340	340	2	4	1200	1400	1600	1800	2000
		5000	3195	5695	5965	340	340	2	4	1200	1400	1600	1800	2000
	ed steel)	4300	2085	4987	5265	1376	1120	2	4	1200	1400	1600	1800	2000
		4500	2165	5170	5465	1495	1200	2	4	1200	1400	1600	1800	2000
		4800	2265	5470	5765	1595	1300	2	4	1200	1400	1600	1800	2000
		5000	2315	5670	5965	1596	1350	2	4	1200	1400	1600	1800	2000
		5500	2490	6170	6465	1796	1525	2	4	1200	1400	1600	1800	2000
st		6000	2665	6670	6965	1995	1700	2	4	1200	1400	1600	1800	2000
mast		6500	2835	7170	7465	2136	1870	2	4	1200	1300	1500	1700	1900
X		7000	3020	7670	7965	2350	2055	2	4	1200	1200	1400	1600	1800
đ	티티	7500	3180	8170	8465	2510	2215	2	4	1100	1100	1300	1500	1700
Full free triplex	(imported	8000	3350	8670	8965	2680	2385	2	4	1000	1000	1200	1400	1600
e e	QAZOV (ir	8500	3580	9170	9465	2910	2615	2	4	900	900	1100	1300	1500
£		9000	3800	9670	9965	3130	2835	2	4	800	800	1000	1200	1400
5		9500	3970	10170	10465	3300	3005	2	4	700	700	900	1100	1300
-		10000	4100	10670	10965	3430	3135	2	4	600	600	800	1000	1200
		10500	4250	11170	11465	3580	3285	2	4	500	500	700	900	1100
		11000	4450	11670	11965	3780	3485	2	4	400	400	600	800	1000
		11500	4700	12170	12465	4030	3735	2	4	250	250	450	650	850
		12000	4900	12670	12965	4230	3935	2	4	100	100	300	500	700
		12500	5150	13170	13465	4480	4185	2	4	\	\	150	350	550





Ast=Wa+R+a=Wa+
$$(1_{6}-x)^{2}+(\frac{b_{12}}{2})^{2}+a$$

